

Law Enforcement Officers Killed in the Line of Duty 2019

There were no Kansas law enforcement officers killed in the line of duty in 2019.

Officers Killed in the Line of Duty—State of Kansas

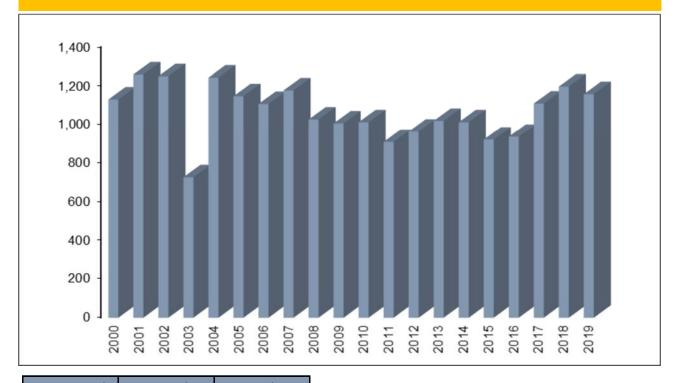
Year	Killed
1996	1
1997	1
1998	2
1999	1
2000	4
2001	1
2002	0
2003	1

Year	Killed
2004	0
2005	2
2006	2
2007	1
2008	0
2009	1
2010	2
2011	1

Year	Killed
2012	2
2013	0
2014	1
2015	1
2016	3
2017	0
2018	3
2019	0



LAW ENFORCEMENT OFFICERS ASSAULTED TREND 2000-2019



Year Reported	LEO Assaults	Percent Change
2000	1,128	10.3%
2001	1,257	11.4%
2002	1,248	-0.7%
2003	724	-42.0%
2004	1,241	71.4%
2005	1,145	-7.7%
2006	1,105	-3.5%
2007	1,175	6.3%
2008	1,024	-12.9%
2009	1,004	-2.0%
2010	1,010	0.6%
2011	907	-10.2%
2012	961	6.0%
2013	1,017	5.8%
2014	1,010	-0.7%
2015	919	-9.0%
2016	934	1.6%
2017	1,107	18.5%
2018	1,195	7.9%
2019	1,156	-3.3%

- Assaults on law enforcement officers have remained relatively consistent since 2000.
- Anomalies in 2003 data appear to be the result of low numbers reported by Wichita PD as they transitioned to a new record management system. When using their annual average for law enforcement officer assaults, the statewide total for 2003 remains close to 1,000 which would eliminate 2003 as an outlier.

The data contained within this table reflect only the assaults submitted by local agencies through the Law Enforcement Officers Killed or Assaulted report.

ASSAULTS ON LAW ENFORCEMENT OFFICERS ASSIGNMENT BY CIRCUMSTANCE 2019

Circumstance	Two Person Vehicle	One Person Vehicle		Detective		Other	
		Alone	Assisted	Alone	Assisted	Alone	Assisted
Disturbance	26	50	284	1	6	3	26
Burglary	2	4	14	0	0	0	0
Robbery	0	1	4	0	0	0	0
Other Arrest	9	16	88	0	5	7	3
Civil Disorder	0	3	13	1	0	1	3
Prisoners	11	21	38	1	2	8	43
Suspicious	6	20	57	1	1	0	1
Ambush	1	3	0	0	1	0	0
Mentally Disturbed	6	19	84	1	0	6	12
Traffic Stop	16	35	85	1	1	0	1
All Other	8	19	60	1	2	8	6
Total	85	191	727	7	18	33	95

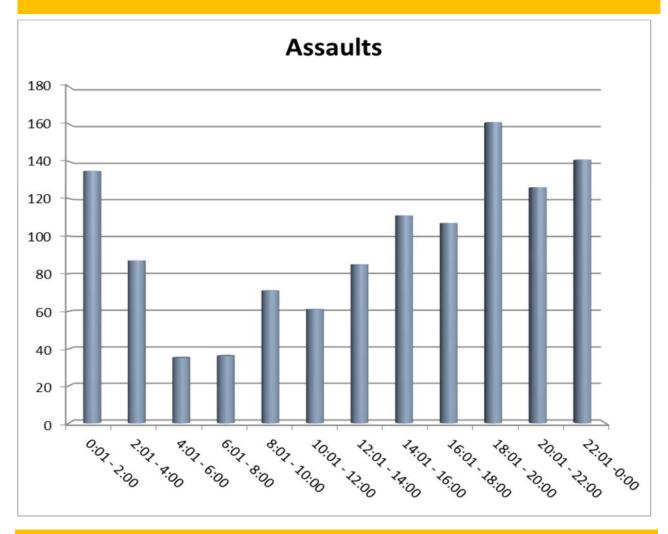
ASSAULTS ON LAW ENFORCEMENT OFFICERS ASSAULTS CLEARED 2019

Circumstance	Total Assaults	Assaults Cleared	Percent Cleared
Disturbance	396	379	95.7%
Burglary	20	20	100.0%
Robbery	5	5	100.0%
Other Arrest	128	119	93.0%
Civil Disorder	21	21	100.0%
Prisoners	124	119	96.0%
Suspicious	86	79	91.9%
Ambush	5	5	100.0%
Mentally Disturbed	128	103	80.5%
Traffic Stop	139	125	89.9%
All Other	104	97	93.3%
Total	1,156	1,072	92.7%

Circumstance	2019 Cleared	2018 Cleared	2017 Cleared
Disturbance	95.7%	96.1%	93.9%
Burglary	100.0%	90.0%	88.2%
Robbery	100.0%	100.0%	100.0%
Other Arrest	93.0%	90.2%	92.8%
Civil Disorder	100.0%	88.9%	90.9%
Prisoners	96.0%	74.7%	69.1%
Suspicious	91.9%	97.7%	88.7%
Ambush	100.0%	80.0%	100.0%
Mentally Disturbed	80.5%	89.3%	96.2%
Traffic Stop	89.9%	89.4%	78.9%
All Other	93.3%	97.2%	83.5%
Total	92.7%	92.5%	88.8%

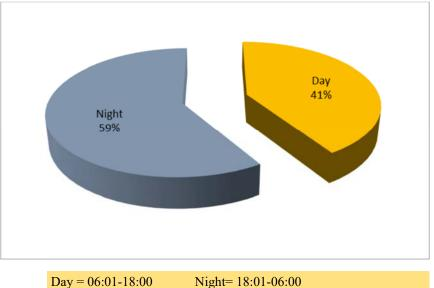
Law enforcement agencies can clear offenses by arrest or exceptional means (i.e., when they can identify the perpetrator but are unable to make an arrest due to circumstances beyond their control, such as the death or suicide of the subject).

ASSAULTS ON LAW ENFORCEMENT OFFICERS TWENTY-FOUR HOUR TREND 2019



Day vs. Night Assaults on Law Enforcement Officers

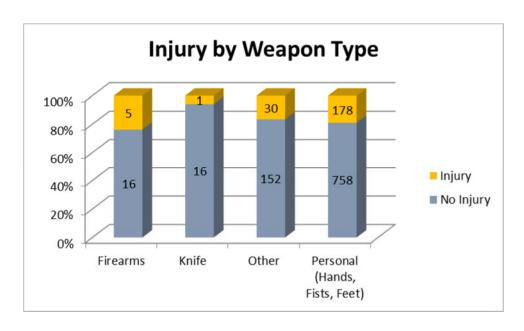
Time	Assaults
0:01-2:00	135
2:01-4:00	87
4:01-6:00	35
6:01-8:00	36
8:01-10:00	71
10:01-12:00	61
12:01-14:00	85
14:01-16:00	111
16:01-18:00	107
18:01-20:00	161
20:01-22:00	126
22:01-00:00	141
Total	1,156

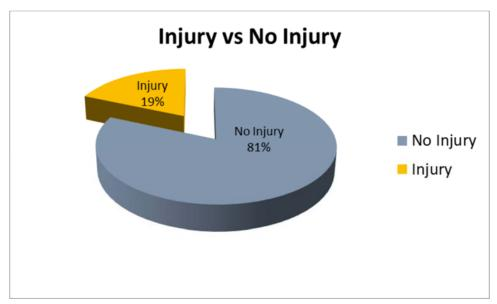


Day = 06:01-18:00

ASSAULTS ON LAW ENFORCEMENT OFFICERS OCCURENCE OF INJURY BY WEAPON 2019

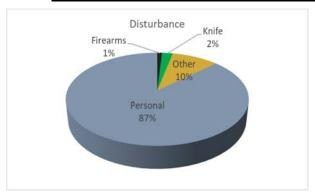
Weapon	Injury	No Injury	Total
Firearms	5	16	21
Knife	1	16	17
Other	30	152	182
Personal (Hands, Fist, Feet)	178	758	936
Total	214	942	1,156

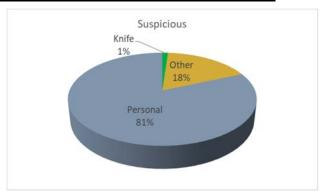


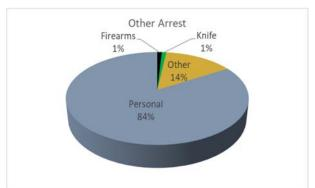


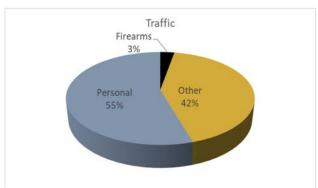
ASSAULTS ON LAW ENFORCEMENT OFFICERS WEAPON USE BY CIRCUMSTANCE 2019

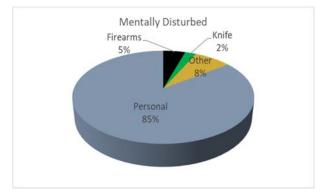
Circumstance	Firearms	Knife	Other	Personal	Total
Disturbance	4	9	39	344	396
Burglary	1	0	5	14	20
Robbery	0	0	0	5	5
Other Arrest	2	1	22	103	128
Civil Disorder	1	2	5	13	21
Prisoners	1	0	13	110	124
Suspicious	0	1	15	70	86
Ambush	1	0	1	3	5
Mentally Disturbed	6	3	10	109	128
Traffic Stop	4	0	59	76	139
All Other	1	1	15	87	104
Total	21	17	184	934	1,156

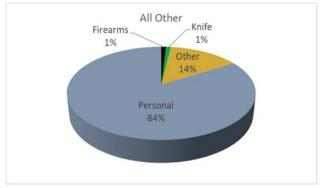












ASSAULTS ON LAW ENFORCEMENT OFFICERS WEAPON USE BY CIRCUMSTANCE (continued) 2019

Circumstance	Firearms	Knife	Other	Personal	Total
Disturbance	4	9	39	344	396
Burglary	1	0	5	14	20
Robbery	0	0	0	5	5
Other Arrest	2	1	22	103	128
Civil Disorder	1	2	5	13	21
Prisoners	1	0	13	110	124
Suspicious	0	1	15	70	86
Ambush	1	0	1	3	5
Mentally Disturbed	6	3	10	109	128
Traffic Stop	4	0	59	76	139
All Other	1	1	15	87	104
Total	21	17	184	934	1,156

